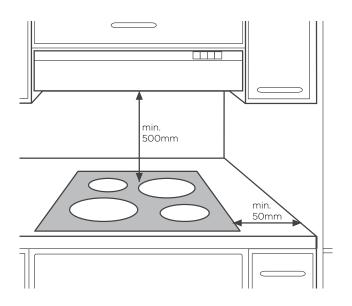
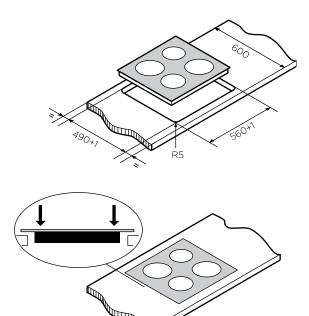


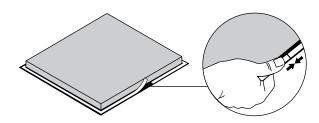
60cm electric cooktops

WHC642BC, WHC642SC, WHC633BC, WHC643BC



NOTE: The clearance must meet or exceed the minimum recommended for both the rangehood and cooktop. Refer to the rangehood installation manual.







WARNING

Surface temperatures of base exceed 95°C, under bench access must be restricted by use of non-combustible barrier on installation

Product (below bench) WxDxH (mm) 590

Cut-out WxD (mm) 560

590 x 520 x 46

560 x 490

IMPORTANT

These dimensions are a guide only. All measurements are in millimetres (mm). For complete installation instructions, refer to the manual provided with product.

© 2020 Electrolux Home Products Pty Ltd. ABN 51 004 762 341. WDIM_Aspire_Apr20